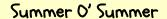
DAV PUBLIC SCHOOL SECTOR-7 ROHINI

(1989 - 2023)





You are almost here

It's time for sun

To have ice creams, shakes, buns

And then play and run.

Summer O' Summer

You are almost here

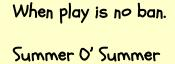
It's time for outings

Meeting friends,

Uncle and aunties

Going for fishing

Getting a tan



You are almost here

Let us welcome you

With a big cheer

As the sun gets brighter

Drinks get colder

Clothes get lighter

Music gets louder

Nights become longer

And life become enjoyable





Hey Kids,

Have a Happy and Happening Break!

When April bids good bye and May knocks in, we start thinking of the relaxing summer vacation. It is the time to be utilized in learning new things, helping others, exercising, socializing, reading, playing, exploring new places and what ever our heart desires.

Few suggestions to utilize your holidays fruitfully.

- * Recapitulation : Revise the concepts done till now.
- * Reading is fun : Books are our best friends. We can find the whole world in them.

 With your parents buy few age appropriate Story books in English and Hindi and read them well. Related work is given also.
- * Walk together : Go for walk with your family. You will realize that you have two of God's greatest gifts- Nature and Family. Spend time with them and care for them.
- Cultivate good manners and habits: Make ample use of magic words like Please, Sorry, Excuse me, Thank you. Help others. Be polite and enhance your personality.
- * Exercise and play out door games: Play out door sports like badminton, cricket, kho kho, hide 'n' seek. This will help you to learn the rules of new game, socialize and will lead to physical development.
- * Go cycling, you will enjoy it.
- * Care and Concern :
- ☐ Spend time with your grandparents.
- Help your elders, youngsters and neighbours.
- ☐ Save precious resources of the earth Water, Electricity, Paper etc.
- ☐ Keep your surroundings clean and green.
- To protect birds and street animals from scorching heat. Keep and refill the feeding bowls with water and food for them.

About me

Tell us about you and paste your beautiful picture.

मुझे जानो	MEET ME	Know me
		My name
मेरी उम्र		My age
मेरा जन्मदिन		
मेरा प्रिय खाना		My birthday
		My favourite food
मेरा प्रिय रंग		My best friend
मेरा प्रिय दोस्त		
मेरा प्रिय खेल		My favourite sport
मेरा प्रिय जानवर		My favourite animal
मेरा प्रिय पक्षी		My favourite bird
5		My favourite flower
मेरा प्रिय फूल		
मेरा प्रिय फल		My favourite fruit
मेरी प्रिय सब्जी		My favourite vegetable
मेरी प्रिय किताब		My favourite book

<u>Note</u>: Fill it neatly and make a border around it. Paste it on A4 Sized sheet and it will be used as a first page of Portfolio file.

ENGLISH

Question 1 and 2 are to be done by all students

1)ADVENTURE WITH BOOKS

Write and learn any adventurous story on an A4 Size coloured sheet related to the poem of My English Reader book Poem- 'ADVENTURE WITH BOOKS' and also beautify it with relevant pictures. You can choose any one book from the list of books shared below.

List of adventures books:

The kid came from SPACE

The Adventures of Robin Hood

#The 1000-year-old boy

Puzzled

#The Secret Garden

How the Earth got its beauty

The Magic of the lost temple

The famous five

2) THE TALE OF A TAIL

Learn and write the story of this chapter in your own words by using your creativity on A4 Size coloured sheets and add pictures to beautify the project. Also make props for the story (for the role-play activity to be conducted after the summer break)

3) Reading is fun.

Make a reading record as shown on pg 36 of My English Reader on A4 size coloured sheet. (Roll no 1 to 10)

- 5) Make an attractive bookmark with quote related to the reading, on it.(Roll no 11-20)
- 6) Bio Sketch About Me

Title: "About Me"

Write a short bio sketch about yourself. Include details such as your name, age, hobbies, favourite subjects, and any other interesting facts about you. You can include illustrations or photos to accompany your bio sketch.(Roll no 21-30)

7) Write down a short description of your character. Include details about your appearance (How you look like), personality traits (how you act), and any special abilities or talents you might have. Think about how you can use adjectives to describe your appearance and personality. For example, is your character tall or short? Friendly or shy? Clever or silly? Try to make your character sound interesting and unique! Also paste your pictures in different moods to justify the writeup. (Roll no 31- 40)

HINDI

- निम्नलिखित रचनात्मक गतिविधियाँ 1, 2, 3, 4, 5 अपने- अपने अनुक्रमांक अनुसार A-4 साइज शीट पर कीजिए ।
- भारत में रहने वाली आदिवासी जनजातियों का कोलाज बनाइए। अनुक्रमांक (1 से 8)
- 'वृक्ष हमारे मित्र हैं' स्लोगन लिखकर वृक्षों का महत्त्व दर्शाते हुए एक सचित्र आकर्षक पोस्टर तैयार करें। अनुक्रमांक (9
 से 16)
- कारक एवं उनके चिन्हों का चक्र बनाएँ। अनुक्रमांक (17 से 24)
- व्यक्ति वाचक संज्ञा एवं जातिवाचक संज्ञा का भेद बताते हुए दो अलग-अलग लड़ियां बनाएँ। अनुक्रमांक (25 से 32)
- नैतिक मूल्यों पर आधारित कोई दो सूक्तियाँ आकर्षक एवं सुंदर लिखाई के साथ लिखें। अनुक्रमांक (33 से 40)
- उदाहरण (विद्या अमूल्य और अनश्वर धन है।)

(सभी छात्रों के लिए)□

- हिंदी समाचार पत्र / हिंदी पत्रिका पढ़िए और दस दस संज्ञा, सर्वनाम, विशेषण, क्रिया शब्द छाँटकर सुंदर लिखाई
 के साथ A-4 साइज शीट पर लिखिए।
- यह बात समझ में आई नहीं ' मौखिक परीक्षा के लिए कविता याद किरए।
- बुद्धिमान व्यक्तियों की कहानियों का अध्ययन कीजिए और कोई एक कहानी अपने शब्दों में सचित्र लिखिए।
- गर्मियों की छुट्टियों में आप कहाँ घूमने गए और क्या- क्या देखा? उस पर एक अनुच्छेद A4 शीट पर सचित्र लिखिए।



MATHS

Take out the print of given worksheets and figure it out on your own

MATHS WORKSHEET Operations on large numbers

Student Reflection checklist –Kindly tick the columns as per your learning God used beautiful MATHEMATICS in creating the world .

I. Vocabulary Building

Mathematical Terms	I know	I need to learn it
Sum		
Add		
Addends		
Subtraction		
Difference		
Subtrahend		
Minuend		
Multiplicand		
Product		
Divisor		
Dividend		
Quotient		
Remainder		

Find the difference and check your answer 47,98,789 - 39,81,098	
Find the product 3897 x 1478	
Find the quotient and remainder 90,856 ♣146	
Divide and check your answer 3,81,576 ♣235	
Word problems	
Mr. Mohan deposited ₹ 5,98,375 in a bank in his account. After 2 years he withdraw ₹ 2,17,579 from his account. How much money is left in his account?	
In one year Mr. Arora earns ₹ 7,15,750. His wife earns ₹ 5,50,000 and their son earns ₹ 3,15,750. How much money Mr. Arora's family earn in one year?	
Cost of one T.V. set is ₹ 60,750. Find the cost of 15 T.V. sets.	
A rocket travel 7,59,600 km in 240 hours. How many kilometres will it travel in 1 hour?	
Property based questions	
398 + = 417 +	
1480 + = 1480	

II. Concept and Processes- Do I know?

Concept/Process	Yes/No
Sum of numbers	
Difference of numbers	
Subtract and check your answer	
Product of two numbers	
Find the quotient and remainder	
Divide and check your answer	
Properties of addition	
Properties of subtraction	
Properties of multiplication and division	
Properties of division	

III. Application of knowledge- I can solve?

Questions	I can	I need to learn
Calculation based		
Find the sum of 8,90,189 ; 1,273 ; 48,75,253		
Subtract 38,978 from 50,000		

- ~Do the given work according to your roll no.
- -Roll No.-1 to10 Make bills of items purchased by you and your family for 5 days.All the items, its quantity, Rates should be mentioned.(Refer chapter-Bills from the book).Make a cash memo book.
- -Roll No.-11 to20 Create a project on Temperature in which you can include temperature measurement devices, types of temperature scales, conversion of temperature. You can make thermometer with the help of thick sheets or cardboard.
- -Roll No.-21 to 30 Make a interesting activity on Percentage to reinforce learning. You can make a board game of Percentage. e.g.



-Roll No.-31 onwards Make a beautiful presentation on classification of Triangles. You can make placards for the same.

SCIENCE

Roll no. 1-8 Make a food pyramid as mentioned in the textbook (page 49) A link is also being shared for reference.

https://youtu.be/BT6jb5SipPo?si=Y1rMBr8vhjsNS6Me

Roll no. 9-16 Make a model on phases of moon as mentioned in the textbook (page no.116). You can use this link for reference

https://youtu.be/qXZmAq65DCA?si=VsjPPMaOvqoiv-hc

Roll no.17-24 Make any 2 types of joints of our body as mentioned in the textbook

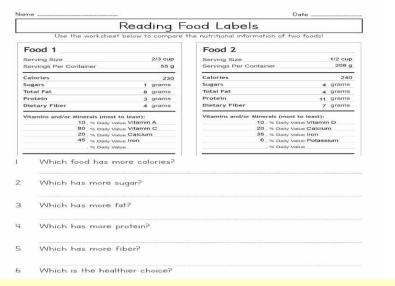
(page no. 6) use the given link as reference

https://youtu.be/y14PBoq8Z2A?si=o4Fy7VowPbPUFTO5

Roll no.25-32 Make a paper presentation on 10 suggestions to stay healthy. A link is being shared for reference

https://www.instagram.com/reel/C5VtWcfLR2M/?igsh=YjZpcHZ3eGq4NA==

Roll no. 33-40 Food label reading- Take any two packed food items of your choice and paste it on A4 size cartridge sheet. Read its ingredients and nutritional facts given at the back of the packet. Can you tell if it is good for our health or not? Now, design one food label of your choice and try to put only healthy ingredients in it.



**World consumer rights day is on 15th March. To mark the occasion let's make everyone aware through this rap. Learn this and present it in class as a group activity.

https://youtu.be/m9EaLqBRplY?si=-Uf8DOI7Uo8CnkJe

Social Studies

General Instruction: Do all work on A-4 size sheets.

- Compulsory for all:
- 1. Collect pictures of any four migratory birds and animals and write information about them including reason for their migration.
- 2. Paste 5 pictures each of occupations in olden Times and in modern Times.
- 3. Project Work
 - a) Write few lines about a person who despite of being physically challenged achieved great success. Also paste his / her picture.
 - b) Paste pictures of occupations that socially deprived children are forced to follow.
 - c) Paste pictures of adaptive devices that physically challenge people need.
 - d) Write names of NGO's who work for the welfare of socially deprived children.
- Do the following work according to your Roll No.:

Roll No. 1-10 Collect pictures of any Four Rock Shelters in India and write details about them.

Make a model of house with waste material

Roll number

11-20. Apartment

21-30. Stilt House

31-40. Hut made with clay and

thatched roof.

COMPUTER

The invention of the computer is one of the greatest inventions of all time. The computer now has become an integral part of our daily life. Computers have unleashed a world of possibilities, offering immense benefits in various fields. Make a report/poster /collage in your notebook on the topic "Uses of Computers". Use your creativity and make it attractive, you can take pictures from old books, newspapers, magazines or Internet.



ART AND CRAFT

- 1. Complete pages 21-30 of step by step book. (Do the pending work if not done yet)
- 2. Take two pieces of cardboard of size 10 inches by 5 inches. Do warli art on the same using mirrors/colours or any other material of your choice.

<u>संस्कृतम्</u>

- 1. संस्कृत भाषा में रोल नम्बर एक से दस तक पांच फलों के नाम संस्कृत भाषा में कार्ड बोर्ड पर चित्र बनाकर अथवा चिपकाकर लिखो ।
- 2. रोल नम्बर ग्यारह से बीस तक पांच सब्जियों के नाम संस्कृत भाषा में कार्ड बोर्ड पर चित्र बनाकर अथवा चिपकाकर लिखो ।
- 3. रोल नम्बर इक्कीस से तीस तक पांच पशुओं के नाम संस्कृत भाषा में कार्ड बोर्ड पर चित्र बनाकर अथवा चिपकाकर लिखो ।
- 4. रोल नम्बर इक्कतीस से अन्त तक पांच पिक्षयों के नाम संस्कृत भाषा में कार्ड बोर्ड पर चित्र बनाकर अथवा चिपकाकर लिखो ।
- शुभ ग्रीष्मकालीन अवकाश । सर्वे सुखिनः भवन्तु ॥